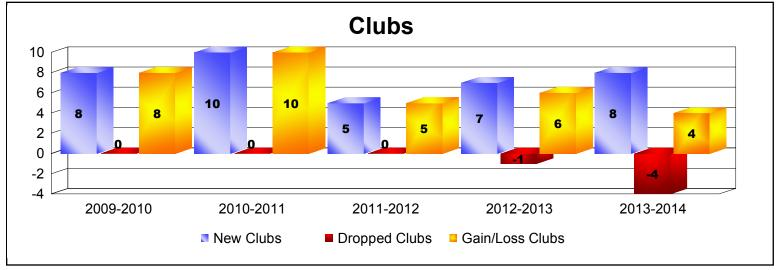
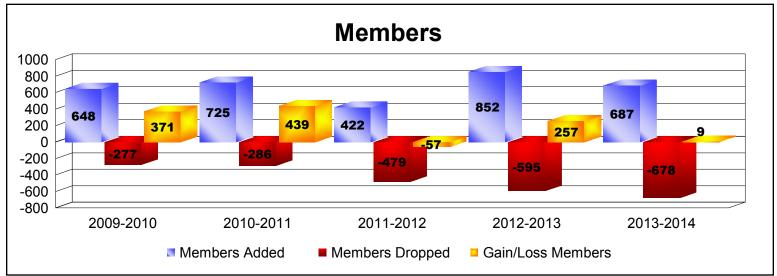
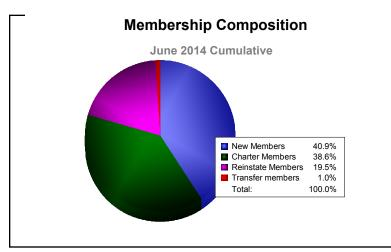
District 318 D

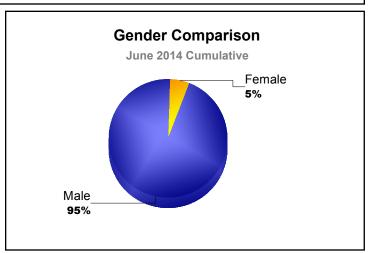
As of June 2014 Cumulative

Year	New Clubs	Dropped Clubs	Gain/ Loss Clubs	New Members	Charter Members	Reinstate Members	Transfer Members	Total Member Added	Total Members Dropped	Gain/ Loss Members
2009-2010	8	0	8	392	245	8	3	648	-277	371
2010-2011	10	0	10	418	285	18	4	725	-286	439
2011-2012	5	0	5	305	108	9	0	422	-479	-57
2012-2013	7	-1	6	395	193	264	0	852	-595	257
2013-2014	8	-4	4	281	265	134	7	687	-678	9
Average	8	-1	7	358	219	87	3	667	-463	204









MBR0065 Page 1 of 1 9/2/2014 12:31:34PM